

Building a 'bigger picture' The role of evaluation in CaDDANZ

CaDDANZ presentation to MBIE

May 2019 Geoff Stone / Robin Peace









CaDDANZ evaluations

- Five 'evaluative' projects
 - institutional evaluations: ELPNZ, NZPolice, CNSST
 - meta-level synthesis of agency diversity engagement
 - meta-level synthesis 23 CaDDANZ projects
- Institutional evaluations
 - partnership with organisations
 - systems and sensemaking approach
 - understand barriers and enablers
 - visual methodology diagrams as tools for dialogue
 - 'Ecosystem mapping'
 - 'Timelining'
 - 'Venn Diagrams'
 - Graphs 7 tables

Sensemaking approach: buildings, rooms and artefacts



Assumptions

- High level endorsement / actively seeking capacity to change or develop/ transparency & engagement / is there a realistic "disposition toward change"?
- Identify the 'building': in HQ or in the field?
- Who is in the 'room': people who have the capability/ authority to act?
- What 'artefacts' can be open on the table: visual literacies?

Using visualisations as artefacts



What are visualisations and how do they work?

- organise and simplify
 - support cognitive processes help us think.
 - often easier & faster to process than numeric or semantic information.
- are active in the world
 - have **dialogic potential** as collaboration/co-creation artefacts
 - can be used to develop co-created understandings
 - allow for the emergence of dissonance and creative tension (what do we make of this)

But users need to

- practice reading sophisticated visualisations
 - develop topological data literacy and
 - ability to surface tacit information
 - focus on their capacity to emphasise emergent structures and systems
 - read for
 - intentional, historical, cultural and contextual meaning
 - explicit messages, intentional meaning, causal impact

The impact of any diagram depends on its ability to galvanise engagement and debate

Ecomapping



Ecomapping has several potential functions:

- systematic environmental review and audit
- inventory / nodal points / pain points / assets
- seeks to identify points of connectivity
- allows involvement and participation

AND

- is never a complete capture of the 'real world'
- represents salient features from creator's viewpoint
- Useful for
 - reality checking
 - representing <u>a</u> view of a system

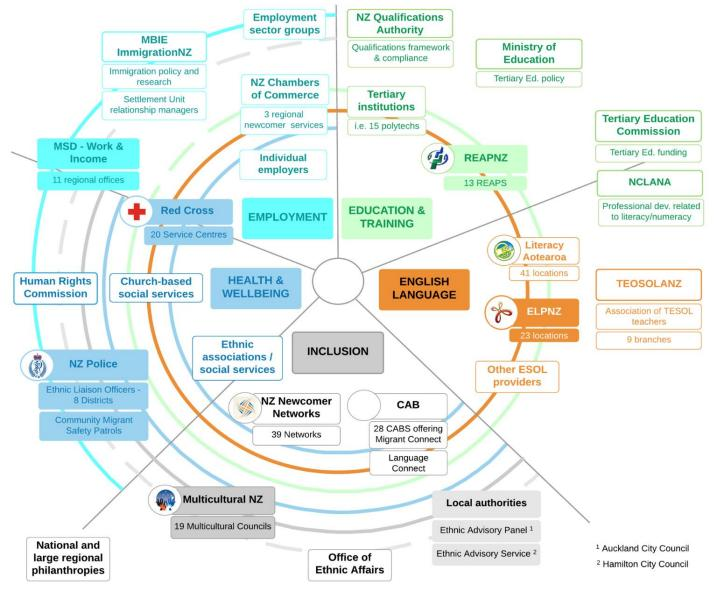
1. Mapping SERVICE ECOLOGY



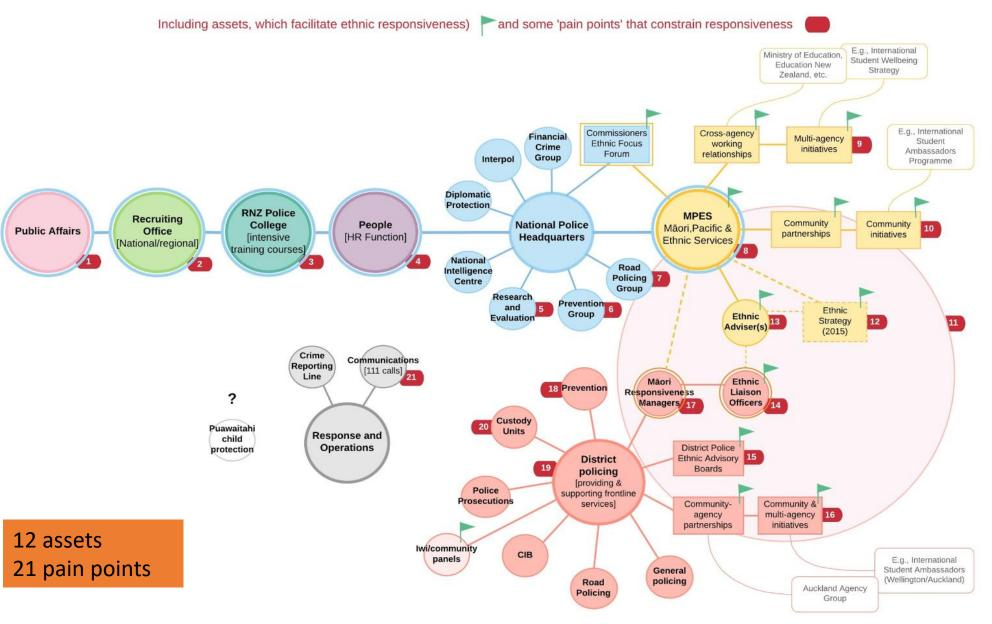
Example: an ecosystem map of the settlement service ecology organised by New Zealand Settlement Strategy outcomes

This allowed us to show:

- how ELPNZ maps to INZ strategy
- how complex and significantly disorganised the service ecology is, and
- that ELPNZ works across all settlement outcomes but is funded as primarily as a 'language school'



2. Organisational ecomap of MPES sphere of influence [Co-created / partial / GS-CI agreed view]





This map was developed to help the evaluator focus

on, and make sense of, the various roles and functions within the NZ Police that could help or hinder the organisations responsiveness to ethnic people and communities.

It identifies a number of organisational assets that facilitated ethnic responsiveness alongside barriers to responsiveness (pain points).

It was also used as a discussion document

Timelining

A 'timeline' has several potential functions

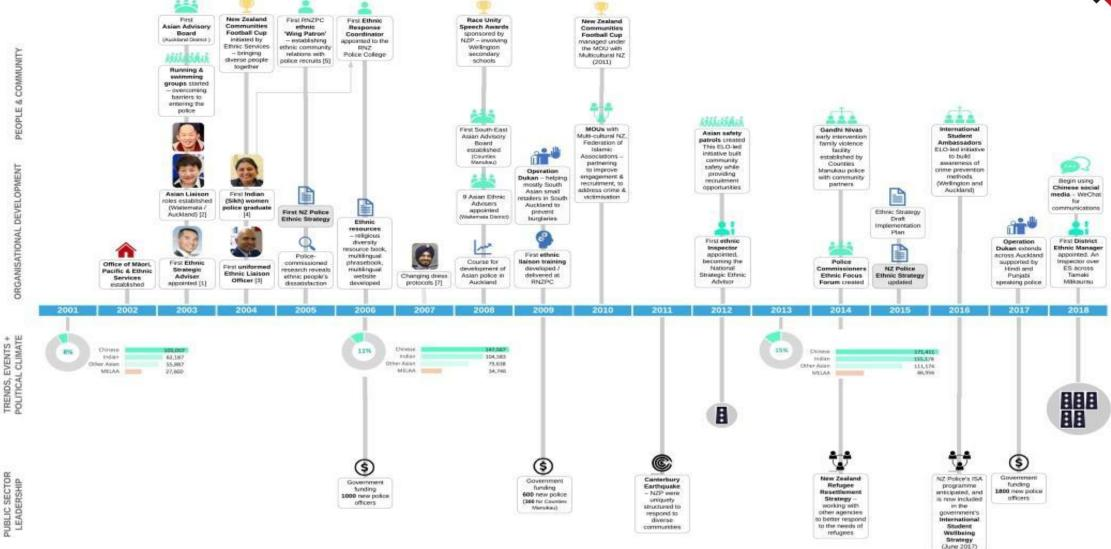
- understanding the order or chronology of events and trends
- visualise time lapses between events
- clarify the relative durations of events
- establish simultaneity or overlap of spans and events
- can become a reference point for future events or intentions

AND

- is never a complete and total capture of the 'real world'
- represents salient features from creator's viewpoint
- is a valuable 'artefact on the table' for
 - reality checking
 - representing <u>a</u> view of how something has changed over time

3. TIMELINE NZ Police increased ethnic diversity & responsiveness 2001-2018







Other evaluative activities: in progress

A) Meta-level synthesis of agency engagement with diversity

- 2-pronged approach
 - Survey of agency activity in relation to diversity (HR policy + Diversity statements)
 - ➢ Review of claims in Statements of Intent

B) Meta-level evaluative synthesis of overall contribution of the 23 CaDDANZ projects –

- Do we have a clearer understanding of 'diversity dividends' and how to achieve them now than when we started?
- Is there clear benefit in a multi-disciplinary team working on the understanding of diversity dividend and if so, where does the benefit accrue (capability building of researchers, satisfaction of stakeholders, outcomes – all of these?)
- How and in what ways do these kinds of 'big picture' research proposals affect, join up, connect with policy space and public understanding and what could we do better?